

# 2024 Outlook

Navigating a fragmented world with ETF solutions

# **Contents**

3
Introduction
10
Equities
32
About Amundi

4
2023 - how we got here
18
Fixed income
34
Risk Indicators

7
Our 2024 investment views
23
Thematics
37
Footnotes

9
Portfolio ideas for 2024
26
Responsible investment
38
Important information

Commodities

# Introduction

What we already know about 2024 is that it will be a year of celebration at the Paris Olympics, of reflection on the 80th anniversary of D-Day, and of ambition with audacious space missions preparing for lift off.

For ETF investors, though, the key consideration will not be about 'take-off' but instead the landing point for the global economy. Interest rates are peaking, inflation is moderating and the growth outlook is fragmented, but broadly slowing.

These turning points in growth, inflation and monetary policy may generate opportunities for investors to rotate from a more defensive to a more constructive stance during the year.

Explore our outlook for ideas of what to expect on the financial markets in 2024. In addition, discover where opportunities may be found through an ETF implementation.

Interest rates are peaking, inflation is moderating and the growth outlook is fragmented, but broadly slowing.


# 2023 – how we got here

As we entered 2023, the path of inflation was in focus, along with concerns about energy prices in Europe, and China's reopening following strict lockdown measures during the pandemic.

As ever, 2023 presented a few surprises such as the resilience of the US economy and the UK's wage-price spiral.

### Surprises in 2023: The year in review

	Expectations at Jan 2023	Surprises
US: Fed Pivot	<ul> <li>Poor economic growth with sizeable downside risks due to tightening financial conditions</li> <li>Progressive normalisation of inflation with Fed pausing in Q1-Q2</li> </ul>	<ul> <li>Excess savings supported consumption</li> <li>Strong private investment boosted by fiscal push (IRA)</li> <li>Fed liquidity injections to prevent the banking crisis spreading</li> <li>Earnings resilience</li> </ul>
Europe: Energy Crisis	<ul><li>Anaemic growth on aggregate with country divergences</li><li>High volatility in gas prices</li></ul>	<ul> <li>Reallocation of energy supplies</li> <li>Fiscal incentives at domestic levels</li> <li>UK entering wage/inflation spiral</li> </ul>
China: Growth Path	<ul> <li>Re-opening of the economy (end of H1)</li> <li>Housing market stabilisation</li> </ul>	Faster transition to new growth model with lower pain threshold from policymakers



# ETF Activity in 2023

The European UCITS ETF market experienced strong growth in 2023 with assets under management (AuM) reaching €1,558 billion at the year end versus €1,243 billion in 2022.

Flows proved robust in a challenging market context in which central banks across the globe pursued one of the fastest tightening cycles on record in a context of elevated price levels.

### **Responsible Investment**

The rotation towards ESG remained strong in both equities and fixed income across the year. Net New Assets (NNA) reached €45 billion. Overall, ESG ETFs accounted for 29% of total inflows in European ETFs.

Total ESG ETF AuM in Europe continued to increase in 2023, standing at over €349 billion at the year-end and representing almost 22% of the total size of the European ETF market.

#### **European ETF asset growth**



Source: ETFGI data as of December 2022 and Amundi data is as of 31 December 2023 for 2023 figures.

The rotation towards ESG remained strong in both equities and fixed income across the year.

### **Equity**

At the beginning of 2023, investors were still in neutral mode but this transitioned to a more opportunistic stance, notably towards allocation into US Equities. After a volatile start to the year, US equities' performance was driven by a strong recovery of technology and growth stocks supported by the breakthrough of AI and machine learning technologies.

NNA reached €90.3 billion at the yearend versus €54 billion in 2022. Flows into Europe equities were limited (€6.2 billion) with investors lacking upside catalysts for a strong allocation into local equities at a time of anaemic growth and still elevated price levels.

Elsewhere, World, US, Emerging Markets and All Country equities exposures gathered stronger inflows. Of note also was the strong reversal from a positive momentum to significant outflows in the second semester of investors' allocations into China equities.

#### **Fixed income**

High interest rate levels was the dominant theme in 2023, and pretty much all segments benefited from strong investor appetite for fixed income. In fact, 2023 was a record year for inflows into fixed income ETFs, which gathered €61.5 billion in net new assets across the year. The asset class presents attractive options for both income

seeking investors and those looking for total return, particularly after more than a decade of low interest rates.

During the first two quarters Investment-Grade Corporate Bonds in Euro and US Dollar curried the most favour among investors. However, a shift in investment preference has materialised since September. Investors allocated heavily into US Treasuries and Euro Government Bonds to get exposure to fast decreasing long term interest rates. This came on anticipations that policy rates from major central banks have peaked.

Throughout the year, Euro and US Government bonds gathered €16.7 billion and €15.4 billion in net new assets respectively, whilst Euro Corporate bonds enjoyed €11.4 billion of inflows.

#### Gold

The gold price recently reached its highest level since May as investors assessed how the crisis in the Middle East might impact the global economy. Yet the rebound in the gold price has not been reflected in investors' positioning. Total known ETC holdings of gold hovered around historical lows at the year end.

### **European ETF Cumulative Flows in 2023**



Source: Amundi, European registered ETFs, as of 31 December 2023 Past market trends are not reliable indicators of future ones.



# **Our 2024 investment views**

### A year of fragmentation

**Macro views:** Slowing growth and inflation expected for 2024

For investors thinking about 2024, inflation remains a focus area, even as the economic growth outlook is fragmented. A gradual weakening of global growth is expected. Inflation will probably slow but is likely to remain above central banks' targets. Other dynamics that investors should keep on their radar include energy costs and corporate default rates, among others.

In this fragmented world, a recession is expected in the US in the first half of the year as higher rates bite, though inflation could move closer to target in the second half of the year. For the Eurozone, growth will likely remain low amid more restrictive fiscal policy on top of tight monetary policy.

Growth in Japan will start to decline but is likely to stay above trend, while a structural shift is underway in China towards more sustainable but lower economic growth. Emerging markets look to be more resilient overall.

National elections may impact the markets as investors consider what the elected representatives may mean for a specific country's direction, and what that could mean for overall market performance.

This year, several crucial elections are scheduled, which could have far-reaching effects for investors. Both Russia and Ukraine go to the polls, as will India, the world's largest democracy by population. And later in the year, Brits and Americans will have the opportunity to cast their votes.

High stakes elections will shape 2024		
Taiwan	13 January	
Russia	17 March	
Ukraine	TBD	
India	Likely Q2, TBD	
Mexico	2 June	
EU Parliament	6-9 June	
us	5 November	
Venezuela	TBD	
South Africa	TBD	
UK	Likely Q4, TBD	

#### **Investment opportunities:**

start with a defensive stance before turning more constructive

With these scenarios in mind, our view is that fixed income should play a crucial role in portfolios at the start of the year, through government bonds (with added duration) and investment grade credit.

Within equities, investors should consider opening 2024 with a defensive stance and a focus on dividends, quality, and value as well as US (equal-weight exposure) and Japan, before turning to cyclical sectors and rotating towards Europe and emerging markets (EM) when the Fed starts reducing policy rates.

EMs should be a key pillar of investing in 2024 and beyond, with opportunities in Asia and commodity-rich countries such as Brazil which are increasingly instrumental to green energy and decarbonisation efforts. More broadly, investors cannot afford to ignore responsible investing: While the energy transition remains the top focus, additional themes are gaining traction and could deliver long-term value to our investors.

Our outlook also assumes that energy prices will remain contained and that recent geopolitical risks will be confined to specific regions. Gold and other commodities remain a solid portfolio risk mitigation tool.

2.5% 🛣

Global GDP growth expected for 2024 (down from the 3% expected for 2023)\*.

2.9% ←→



Growth gap between EM and DM in 2024 vs 2.4 in 2023.

150bps 🗊



Expected cuts in rates by the Fed in 2024.

80%



Share of private climate finance in total climate investments needed in EM and DM to reach net zero emissions by 2050 according to IMF.



<sup>\*</sup>Amundi Investment Institute forecasts

# Portfolio ideas for 2024

In anticipation of a fragmented economic outlook, we have identified the following investment themes for 2024:

**Equities:** Look for resilience in developed market equities and consider sector rotation. Reconsider emerging markets as a key performance engine.

**Fixed income:** Add duration and price in more rate cuts as the global growth picture deteriorates. Focus on quality with a preference for investment grade over high yield.

**Thematics:** Capture potential opportunities created through disruptive secular growth themes such as artificial intelligence (AI), bioenergy and new energy.

Responsible investment: Align your portfolios with the values of responsible investing by prioritising structural themes such as the energy transition.

**Commodities:** Consider gold and other commodities as portfolio mitigation tools against geopolitical risk and inflation.

		Start of 2024  Slowing global GDP   Mild recession in US, weak global demand	End of 2024  Extension of below-potential growth, rate cuts
7~72	Dynamic asset	Start with conservative allocation	<ul> <li>Add to equities and reduce government debt</li> </ul>
a	ixed income's appeal amid appeaking rates	Add duration Allocate to quality credit and government bonds	
3	esilience	<ul><li>Focus on dividends, quality, value</li><li>Favour Japan, US equal-weighted</li></ul>	<ul><li>Turn to cyclical markets</li><li>Rotate into Europe, EM and small caps</li></ul>
a	M winners in fragmented world	Look at long-term winners, nearshoring, and tech advances (China)	
tı s	inergy ransition and tructural hemes	Focus on energy transition and green bonds Other long-term themes: Al and robotics, alternative energy and related technology	



# Opportunities for rotation across the cycle

In equities, we believe defensive and quality assets should be favoured first, then rotate to cyclical markets/ sectors when the easing cycle starts.

<b>Now</b> Fed plateau stage	1H 2024 Entering US recession	2H 2024 Fed cutting rates
<b>Regional</b> · Japan	Regional  · US (equal-weighted),	<b>Regional</b> · EM
		· Europe
Sectors	Sectors	Sectors
<ul> <li>Balanced (Defensives and Cyclicals)</li> </ul>	· Defensives	· Cyclicals
Factors	Factors	Factors
· Quality & Value	· Quality	· Value
· High/Safe Dividends		· Small cap

Source: Amundi Investment Institute, as of 31 December 2023.



# **Developed market equities**

A challenging outlook favours a defensive stance entering 2024



#### **Investment convictions**

**Outlook:** Slowing global GDP and weakening fundamentals point to a challenging outlook for developed market equities entering 2024. Investors should consider a defensive profile entering the year and then picking up cyclical exposures again when the Fed implements rate cuts.

Preferences: Consider US equal-weighted (to avoid concentration risk), and Japan. US small caps may benefit from a probable Fed Pivot later in the year. In Europe, look at safe dividends, Quality and Value. Later, as the economic direction becomes more clear, consider sector rotation.

History shows that when Fed rates plateau, equities only tend to rise if there is no recession ahead or if a stock-market bubble is building. Otherwise, after some resistance, equities generally decline. Our anticipation of a mild recession materialising in the

first half of 2024, and the overvaluation of some US stocks (Magnificent 7)<sup>2</sup>, point to this second option and we believe that revisiting the lows of October 2022 is a distinct possibility for MSCI World in the first half of the year.

# US economic leading indicator stands at recession level from a historical perspective

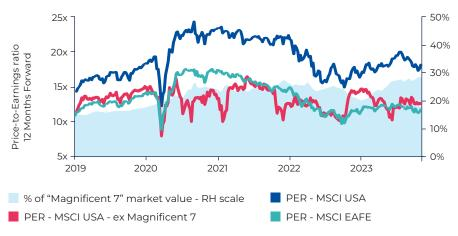


Source: Amundi Investment Institute, Bloomberg. Data is as of 6 November 2023. Monthly and Seasonally Adjusted data. Leading indicator index is the Conference Board US Leading Index Ten Economic Variables that gives a sense of the future state of an economy.



In this context, investors may wish to consider shifting from a balanced to a defensive profile entering 2024 and only turn towards cyclical markets again when the Fed implements rate cuts.

#### MSCI US valuations and the Magnificent 7



Source: Amundi Investment Institute, Datastream. Data is as of 9 November 2023. The MSCI EAFE region covers DM countries in Europe, Australasia, Israel, and the Far East.



#### **ETF implementation ideas**

# Amundi S&P 500 Equal Weight ESG Leaders UCITS ETF

Management fees: 0.18%\*

#### **Amundi Russell 2000 UCITS ETF**

Management fees: 0.35%\*

### Regions

#### US:

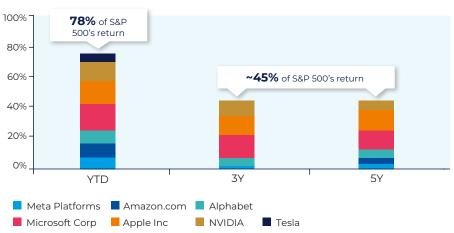
In US equities, we are witnessing a dichotomy where valuations and earnings potential in some segments are high versus others which appear overvalued. For instance, mega cap valuations are extreme, but outside these, equal weighted indices have not risen so strongly.

Investors seeking a more defensive exposure to US equities may therefore wish to consider equal-weighted indices as an alternative to traditional market capitalisation-weighted indices. These offer greater diversification, and may carry less risk, an approach that can be particularly beneficial when indices are heavily skewed towards their top holdings, such as at the present time.<sup>3</sup>

Small and mid caps may also be worthy of consideration later in the year: they show more reasonable valuations and may benefit from a probable Fed Pivot in the coming months.

#### S&P 500's performance driven by the Magnificient 7

Contribution of top US tech firms to S&P 500's return (TR, in %)



Source: Bloomberg, Amundi. Data as at 28/11/2023. Contribution calculation based on physical S&P 500 ETFs holdings. Alphabet A & C merged. Past performance is not a reliable indicator of future performance.

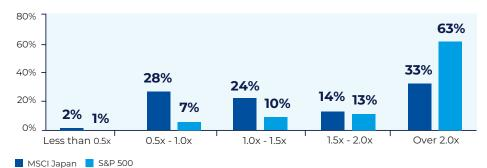


#### Japan:

The land of the rising sun may be a good entry point. Japanese equities have performed well over the past year and appear to have regained international investors' favour. The local economy has been supported by a recovery in domestic demand, an accommodative central bank and regulatory steps to improve corporate governance. This, along with still attractive valuations compared to other developed markets, supports the case for a neutral stance on the market.

#### Almost a third of MSCI Japan's constituents hold a PBV <1x

Distribution of PBV by index constituents (in % of total constituents)



Source: Bloomberg, Amundi, as at 31/10/2023. Past performance is not a reliable indicator of future performance



### **ETF** implementation ideas

#### **Amundi MSCI Japan UCITS ETF**

Management fees: 0.12%\*

Amundi MSCI Japan ESG Climate Net Zero Ambition CTB UCITS ETF

Management fees: 0.45%\*



#### **Europe:**

When the Fed rate cuts do finally materialise this should then favour undervalued European equities. For now, within factors we believe safe dividends are worthy of consideration and favour corporates with high payout policies as these tend to have sustainable and relatively predictable cash flows.

As consumers' real incomes come under pressure, the pricing power of companies is also likely to be tested. In this context, we believe quality companies with strong balance sheets, high pricing power and high margin levels can more easily pass on rising input costs and may be better positioned to outperform. Favouring these companies can help build portfolio resilience against inflation and recession. Value also remains in focus.

**Consider sector rotation:** In an environment of slowing growth we believe investors should start the year with a defensive stance, favouring Healthcare and Staples, and adding Utilities and Telecommunications as bond yields fall further. Later in the cycle, when monetary policy starts to reverse, consider reallocating to cyclical sectors such as Financials and Consumer Cyclicals.



### **ETF implementation ideas**

Lyxor Core STOXX Europe 600 UCITS ETF

Management fees: 0.07%\*

Amundi Index MSCI Europe ESG Broad CTB UCITS ETF

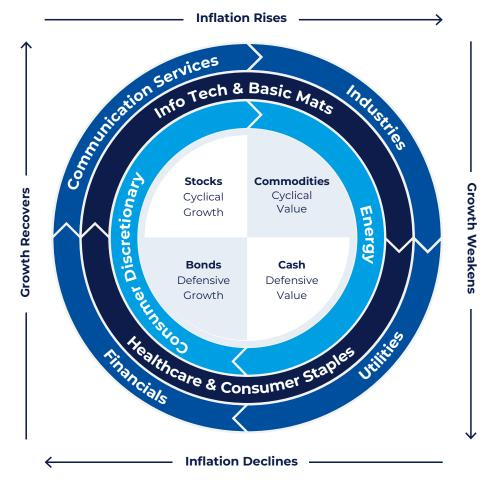
Management fees: 0.12%\*

**Amundi European Factor ETF Range** 

Management fees: from 0.23%\*

**Amundi Global ESG Sector ETF Range** 

Management fees: from 0.18%\*



For illustrative purposes only

# **Emerging market equities**

### Earnings recovery set to drive opportunity



#### **Investment convictions**

**Outlook:** Emerging Markets (EM) have proven resilient but with higher fragmentation. We hold a positive view with a focus on structural themes in Asia (internal demand, supply chain relocation) and valuations in Latin America (LatAm).

**Preferences:** Within EM, consider Asia – in particular China – as a "winner" on technology disruption, and an EM-ex China allocation; additionally consider adding LatAm and more specifically Brazil to EM portfolio selection.

### A broad look into emerging markets

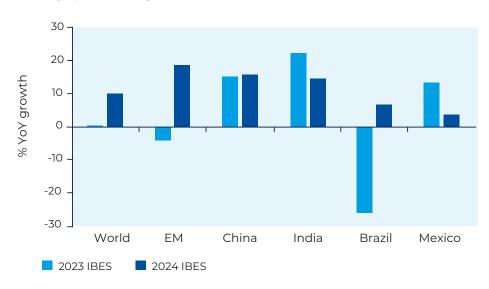
Although China's post-Covid recovery has stuttered, EM at large has been resilient. EM GDP growth for 2023 was driven by India, Mexico and Brazil.<sup>4</sup>

Another factor that has impacted EM equities' performance has been the strength of the US dollar over the past decade.<sup>5</sup> A strong dollar often leads to tighter credit conditions (due to dollar financing) and drives inflation higher in these economies. With the Fed now likely done with rate hikes, the dollar is likely to continue its progressive downtrend, a positive factor for EM equities' performance.

While a broader softening of EM growth is expected in 2024, it is unlikely to spiral into a general recessionary scenario and a mild recovery is anticipated by mid-year. Growth in EM is expected to decelerate to 3.6% on average from around 4.1% in 2023<sup>6</sup>.

Importantly, the growth premium in favour of Emerging Markets over Developed Markets is projected to continue widening. Asia is set to register the strongest contribution to world GDP once again.

#### Earnings per share growth to benefit EM

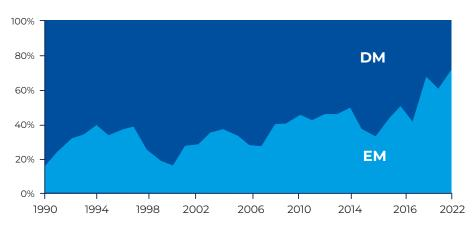


Source: Amundi Investment Institute, Datastream. IBES (Institutional Brokers' Estimate System) forecasts are subject to be reviewed due to earnings reporting season update. Data is as of 13 November 2023.



Beyond the cyclical downturn, there are structural factors at play that support EM. These factors include an incrementally higher global fragmentation, involving a great reallocation, near/friend-shoring, supply chain de-risking as well as the need for critical materials for the net zero transition, which are largely sourced from EM economies.

#### World FDI (EM Share vs DM Share)



Source: Amundi Investment Institute on Unctad FDI World data. Annual data as of end-2021. Past market trends are not reliable indicators of future ones. FDI = Foreign Direct Investment



### **ETF implementation ideas**

**Amundi MSCI Emerging Markets II UCITS ETF** 

Management fees: 0.14%\*

Amundi Index MSCI Emerging ESG Broad CTB UCITS ETF

Management fees: 0.20%\*

**Amundi MSCI EM ASIA UCITS ETF** 

Management fees: 0.20%\*



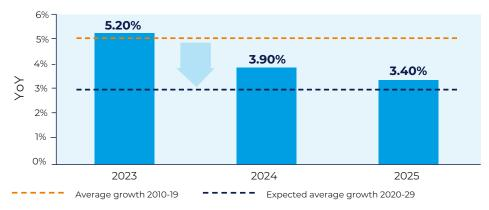
# A standalone allocation to China to capture tech advances

In our view, large divergences are likely to persist in EM equities. We maintain a neutral stance on Chinese equities for now in anticipation of further bouts of volatility in the short term as policymakers engineer China's shift from an export-oriented market to a more domestic consumption-led economy less reliant on debt.

At the same time, China leads the manufacturing and trade of clean energy technology, an area of specialism that investors should consider in their asset allocation.

We do, however, expect China's economy to grow just below 4% in 2024 with mini monetary easing, and a 20bp rate cut likely in H2 2024. Taking these factors into account, along with the complexity of the local market, there is a case for adopting a separate allocation to China from the FM bloc.

#### **China GDP Forecast**



Source: Amundi Investment Institute on Unctad FDI World data. Annual data as of end-2021. Right chart shows growth in Foreign Direct Investments for selected EM countries. Past market trends are not reliable indicators of future ones.



### **ETF implementation ideas**

Amundi MSCI China Tech ESG Screened UCITS ETF Management fees: 0.55%\*

Amundi MSCI Emerging Ex China ESG Leaders Select UCITS ETF Management fees: 0.35%\*

#### Attractive valuations in LatAm

LatAm performed well in 2023 due to attractive valuations and betterthan-expected GDP growth. Inflation dynamics have improved in the region, and lower inflation allowed local central banks to start easing policy rates in the summer.<sup>7</sup> Looking ahead, further easing is likely, which should eventually support underlying activity.

Valuation levels in the region remain attractive versus historical levels and against other EM economies. Delving further into LatAm, Brazil surprised to the upside in 2023. The local market's outperformance has been driven by its strong exposure to the materials and energy sectors with higher commodity prices supporting local equities.<sup>8</sup>

In 2024 we believe this country could benefit from a cyclical improvement in earnings per share and could emerge as a potential winner in the energy transition from commodities and biomass production.



#### **ETF implementation ideas**

**Amundi MSCI EM Latin America UCITS ETF** 

Management fees: 0.20%\*

**Amundi MSCI Brazil UCITS ETF** 

Management fees: 0.65%\*



Fixed income

2

# **Government bonds**

Govies: 'higher for longer' does not mean 'higher forever'



#### **Investment convictions**

**Outlook:** Growth is slowing, inflation is coming down and these trends are likely to accelerate in 2024. Investors will need to add duration to their portfolios in early 2024.

**Preferences:** Consider US Treasuries (UST) and EUR government bonds for the potential of steady income with lower risk.

Adding duration is key to locking in higher levels as longer-dated bonds are the biggest beneficiary of lower rates

#### **US Treasuries**

'Higher for longer' doesn't mean 'higher forever'. Central banks are likely to be done with rate hikes as inflation decelerates and global growth stalls. The Fed has indicated to likely cut rates in 2024.

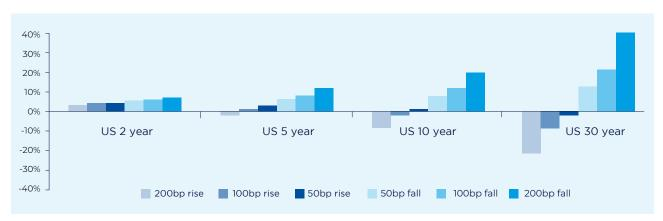
With interest rates having risen during 2023 to curb inflation, investors found value in shorter-dated bonds to help defend their

portfolio. But with rates peaking - or having peaked - adding duration is key to locking in higher levels as longer-dated bonds are the biggest beneficiary of falling rates.

US Treasury valuations are attractive in light of a weaker macro backdrop. The Fed has been more aggressive with its policy rate hikes compared to the ECB. As a result, US fixed income currently offers more attractive yields compared to European markets.

### **US treasury Risk-reward profile**

12-month total returns with different yield movements over 1 year horizon



Source: Amundi Investment Institute estimations, Bloomberg. Data is as of 2 November 2023. Past performance is not a reliable indicator of future returns.

With the Fed seemingly done with its tightening cycle, attention is turning to the timing of its first rate cut. We anticipate that the current high-rate environment will push the US economy into a shallow recessionary phase in the first half of the year. On this basis, we anticipate better performance from US Treasuries and keep a positive stance.

US government bond yields are also an indication of potential further downside in the US dollar. A currency-hedged allocation to US Treasuries could allow international investors to reduce the volatility of their exposures.



#### **ETF implementation ideas**

### Amundi US Treasury Bond 7-10Y UCITS ETF

Management fees: 0.05%\*

### Amundi US Treasury Bond Long Dated UCITS ETF

Management fees: 0.07%\*

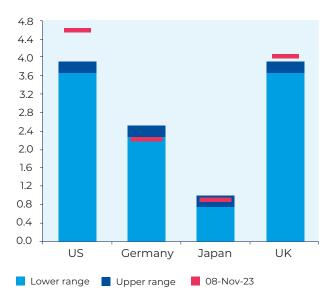
#### **European government bonds**

With EUR bonds, we enter 2024 with a neutral stance on duration in light of the ECB's data-dependent approach on inflation, and stand ready to increase duration through 2024 depending on the inflation path.

We expect the ECB to be done with rate hikes, with Christine Lagarde acknowledging that the "effects of monetary policy are already more forceful than expected" even if the Governing Council "did not discuss rate cut at all" so far. The ECB will remain cautious and fully reinvest securities under PEPP9 through the first half of 2024, bringing some support to the government bond asset class.

Core government bonds are currently attractive and adding duration will be key as the growth picture likely deteriorates. But lower-rated sovereign debt is likely to face stress as economic conditions worsen, so we remain cautious on peripheral issuers.

# Amundi 10yr yield forecast, +12 months



Source: Amundi Investment Institute, Bloomberg. Data is as of 8 November 2023. Forecasts are by Amundi Investment Institute as of 8 November 2023.



### **ETF implementation ideas**

#### Amundi Euro Government Bond 5-7Y UCITS ETF

Management fees: 0.165%\*

#### Amundi Euro Government Tilted Green Bond UCITS ETF

Management fees: 0.14%\*

# Credit

### Quality to remain in focus, supported by absolute valuations



#### **Investment convictions**

**Outlook:** Slowing economic conditions will impact corporate fundamentals and support a case for higher-quality credit over high yield.

**Preferences:** Focus on quality credit through US and Euro Investment-grade credit.

The expected economic slowdown, together with the assessment of absolute valuations and technicals, supports the case for focusing on quality in credit markets, with a preference for Investment Grade (IG) credit.

Although fundamentals within IG show some deterioration, credit metrics still look sound from a historical perspective, with margins supported by higher pricing power and lower input costs, which are preventing leverage from rising as has occurred in some previous cycles.

The impact of monetary tightening on corporate fundamentals has been limited so far, owing to the significant liquidity accumulated during the Covid-19 crisis and low short-term refinancing needs.


However, the transition towards higher funding costs will be more painful and faster for low HY-rated corporates, which have less ability to generate cash flow, are more vulnerable to higher short-term refinancing needs and are more sensitive to the strong repricing in bank loan costs.

The most indebted leveraged companies may face the risk of default and a gradual increase in default rates is anticipated. S&P Global Ratings reported 25 defaults in the year leading to the end of November, which compares to 17 over the same period last year. This is well above historical averages.

### Investor flows to remain supported by attractive yields, mostly in the IG space

Corporate bond valuations look attractive at absolute levels and continue to attract positive flows, primarily in the high quality/ IG space, thanks to the attractive tradeoff between the yield offered and resilient credit quality.

Technicals also look more favourable for IG than HY on the demand/supply balance. Primary markets are likely to keep showing healthy activity in the IG sector, although without pressure being too strong in terms of net issuance versus the past.





### **Attractive yields in high quality Credit**



Source: Amundi Investment Institute. Analysis of latest data from Bloomberg. Data is as of 26 October 2023 and refers to Yield to worst for ICE BofA indices. Past performance is not an indicator of future returns



### **ETF implementation ideas**

# Amundi Index US CORP SRI UCITS ETF

Management fees: 0.14%\*

### Amundi index Euro Corporate SRI UCITS ETF

Management fees: 0.14%\*

### Amundi EUR Corporate Bond UCITS ETF

Management fees: 0.07%\*

Primary markets are likely to keep showing healthy activity in the IG sector



**Thematics** 

3

### **Thematics**

# Next gen investing:

where technology meets opportunity



#### **Investment convictions**

**Outlook:** Thematic strategies, which focus on longer-term, global structural trends, are expected to gather even more momentum in 2024 and beyond.

**Preferences:** Consider megatrends such as robotics and artificial intelligence (AI), alternative energy and new energy technology, as supporting digital transformation and disruptive technology.

Thematics can favour corporates that are ahead of a new millennial-led environment of green energy

### Opportunities in thematics in 2024

Thematics, also known as megatrends, are economic, environmental, social and technological forces reshaping the world for everyone, every day.

As uncertainty remains as a constant on global markets, these are long-term structural themes, which allows for diversification away from today's biggest companies, which are systematically preferred by market-cap-weighted indices. Thematics can favour corporates that are ahead of a new millennial-led environment of green energy, digital transformation and disruptive technology, which can, in turn, provide portfolio diversification and potentially deliver returns in the long run.<sup>11</sup>

#### **Robotics and AI**

There are multiple trends supporting the growth of robotics and Al. From the automation of repetitive tasks to solving problems related to an aging population, to having multiple uses in agricultural technology and healthcare advancements. Robotics and AI also play a role in offering solutions to the climate crisis, by promoting efficient energy use and improved distribution.

The global robotics market is expected to reach 37 million units by 2025 – up from 12 million in 2019<sup>12</sup> – while the global AI market could reach \$733.7bn by 2027, a CAGR of 42.2% between 2020 and 2027<sup>13</sup>. With up to \$15.7tn<sup>14</sup> in economic value potentially added by 2030 from AI productivity, the investment opportunity is hard to ignore.



### **ETF implementation ideas**

Amundi MSCI Robotics & AI ESG Screened UCITS ETF

Management fees: 0.40%\*

# New energy, bioenergy and hydrogen

The global energy crisis has underscored the need to accelerate the energy transition. We believe the electricity sector will be the main contributor to emissions reduction in the net zero 2050 pathway.

In order to reach the 1.5°C limitation in warming, emissions reduction will rely on renewables, energy efficiency improvements, bioenergy with carbon capture and storage (CCS), hydrogen, and fossil fuels combined with CCS.

In 2021, the International Energy Agency (IEA) published its net zero roadmap, highlighting that investments in energy must rise from \$2.3tn annually to \$5tn by 2030 then \$4.5tn by 2050<sup>15</sup>. This creates huge investment opportunities for investors in companies which are exposed to alternative energy, energy efficiency and battery value chain.

Furthermore, investments into alternative sources of fuel, such as bioenergy and hydrogen, could be a high-value and large-scale mitigation option for sectors with limited alternative to fossil (aviation, heavy industry, chemicals):

- Bioenergy is bound to strong growth: from one tenth of primary energy supply today to 18-22% in the 1.5°C scenarios in 2050<sup>16</sup>.
- Hydrogen is deemed by the EU to be critical in achieving its objectives of reducing greenhouse gas emissions by at least 55% by 2030 and achieving net zero emissions by 2050<sup>17</sup>.



#### **ETF implementation ideas**

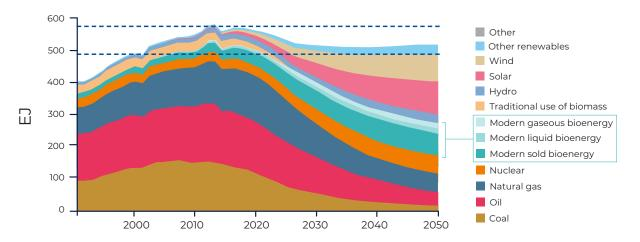
### Amundi Global Bioenergy ESG Screened UCITS ETF

Management fees: 0.35%\*

### Amundi MSCI New Energy ESG Screened UCITS ETF

Management fees: 0.60%\*

### Total energy supply in the Net Zero Emissions Scenario (in EJ\*)



<sup>\*</sup> EJ: Exa Joules

Source: International Energy Agency, Net zero 2050 (NZE) Report, 2021. Information given for illustrative purposes only, may change without prior notice.

Source: IPCC AR 6 Report, Working Group III "Climate Change 2022 - Mitigation of Climate Change", Chapter 6 - Energy Systems.



Responsible investment

4

# **Transition pathways**



#### **Investment convictions**

**Outlook:** A huge amount of investment is required to meet the goals set out in the Paris Agreement, a shortfall that could provide opportunities for investors.

**Preferences:** Consider strategies focused on financing the energy transition in addition to long-term portfolio decarbonisation.

Investors should consider a dual approach to responsible investing: Decarbonisation of portfolios and financing the transition to cleaner energy.

We believe in an integrated net zero framework, embracing alignment and contribution dimensions. This framework should take into account the physical risks (the direct impact of extreme weather events, wildfires etc) and transition risks (the financial, legal, policy and regulatory impact) of climate change.

### **Paris-Aligned strategies**

Decarbonising is a crucial part of limiting climate change to achieve the global net zero ambitions of the Paris Agreement. In equities, we offer a comprehensive range of net zero trajectory solutions to cater to varying investor needs and ambitions. Our Net Zero Ambition ETF range includes Paris Aligned Benchmark (PAB) ETFs, designed to meet the 1.5°C pathway outlined by the Paris Agreement. In fixed income, investors can take a similar approach with an integrated net zero trajectory. There are also options to invest in climate-focused PAB corporate bond indices, which provide for a much lower carbon intensity.



#### **ETF** implementation ideas

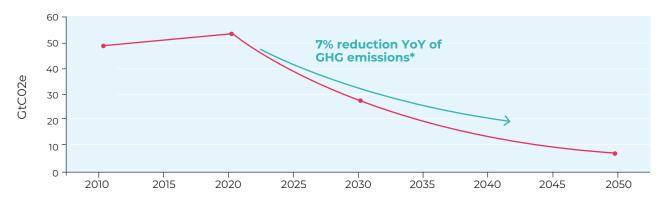
## Amundi Index MSCI World SRI PAB UCITS ETF

Management fees: 0.18%\*

Amundi EUR Corporate Bond Climate Net Zero Ambition PAB UCITS ETF

Management fees: 0.14%\*

# Worldwide emissions trajectory compatible with the objective of the Paris agreement ("1.5°C transition with no limited overshoot")



Source: EU Technical Expert Group on Sustainable Finance, based on data from IPCC AR5 Climate Change 2014 Synthesis Report, IPCC SR15 report Chapter 2 and Global Carbon Budget, 2018. \*Greenhouse Gases - Gross emissions would still be more than zero (offset by carbon dioxide removals).

#### The green transition

Decarbonisation on its own will not be sufficient to meet global climate goals. A huge amount of investment will be required to meet 2050 net zero targets. Global clean energy spending has to increase to \$4.5 trillion per year by 2030, with nearly half of this being dedicated to EM,<sup>18</sup> according to recent estimates.

To support investments in clean energy infrastructure and technologies, the Inflation Reduction Act in the US and the Green Deal Industrial Plan in the EU aim to mobilise \$400 billion in incentives and €300 billion in tax credits, respectively<sup>19</sup>.

Climate Transition Benchmark equity ETFs, which are based on the opportunities and risks associated with the transition, can help drive contributions towards the energy transition.

Investors could also consider fixed income instruments as a means to finance green projects, via green bonds in a Green-Tilted Index. These often deliver a similar duration to the parent indices on top of a greater exposure to green-project financing.

#### Seeking long-term value

Despite challenging market conditions, responsible investment flows have continued to increase and there are several favourable trends that should support its future development. In the

long-term, many ESG indices outperform their parent benchmarks, as can be seen with MSCI World indices. Investors need to address the investment context in a holistic manner to be profitable in the long run.

While financial markets bear a higher level of complexity and uncertainty due to both the recent geopolitical and repeated extreme weather events, at Amundi we stand firm in our conviction that responsible investment can deliver potential long-term value to our investors.



### **ETF** implementation ideas

Amundi MSCI World ESG Climate
Net Zero Ambition CTB UCITS ETF

Management fees: 0.25%\*

Amundi Global Aggregate Green
Bond 1-10Y UCITS ETF

Management fees: 0.15%\*

#### Long-term performance of ESG indices vs benchmark



Source: Amundi ETF, Bloomberg, as of 29/12/2023. Past performance is not a reliable indicator of future returns. For further information on index methodology, please consult documents available on www.msci.com.



# Commodities in a slowing cycle with geopolitical risks



#### **Investment convictions**

**Outlook:** Heightened geopolitical tensions have led markets to search for safe havens, of which gold is usually favoured. The conflict in the Middle East also adds to the upside pressure on oil prices. We expect high short-term volatility in oil, rising dispersion in metals and modest upside potential in gold.

**Preferences:** Consider gold and other commodities as a buffer against geopolitical risk and inflation.

#### Gold

Gold prices headed upwards in the fourth quarter as investors assessed the potential impact of the Middle East conflict on the global economy.

Since gold generates no income, compared to other traditional assets, the price of the precious metal tends to rise when the 'opportunity cost' of holding it is low. However, this relationship has collapsed in recent months. The premium in gold prices seems to have been fuelled by additional demand for tail risk insurance lately rather than traditional financial drivers.

Besides geopolitics, a central bank pivot would be a key support to gold prices, but partially neutralised by the effects of quantitative tightening and by efforts to reduce deficits. We thus expect prices to remain elevated in the short-term. Longerterm, pressure on DM debt and dollar diversification trends would become more relevant. Therefore, gold may be a potential source of resilience against geopolitical risks.

Overall, gold's low correlation to other asset class returns can potentially help to lower overall portfolio volatility. It allows for increased diversification and can enhance the risk-adjusted return in a multi-asset portfolio.<sup>20</sup>



### **ETF implementation ideas**

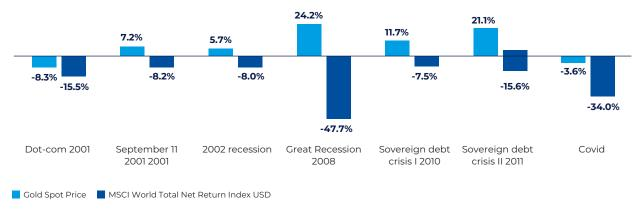
Amundi Physical Gold ETC
Total Expense Ratio: 0.12%\*\*

The premium in gold prices seems to have been fuelled by additional demand for tail risk insurance



### Gold prices tend to hold up during periods of heightened market volatility

Gold vs. equities



Dot-com: 3/2000-3/2001; September 11: 9/2001; 2002 recession: 3/2002-7/2002; Great Recession: 10/2007-2/2009; Sovereign debt crisis I: 1/2010-6/2010; Sovereign debt crisis II: 2/2011-10/2011; Covid-19: 19/02/2020-23/03/2020. Sources: Amundi, Bloomberg. Data as at 22/06/2023. Past performance is not a reliable indicator of future performance

#### **Broad commodities**

Some commodities may help to increase portfolio resilience against the effects of inflation. Although oil will likely be affected by a short-term upside from geopolitics and supply deficit, our base case is that despite some initial shocks in oil prices, the conflict in the Middle East will likely not result in major shifts.

The economic deceleration will likely keep base metals' prices capped, at least in the first half of 2024. As the year progresses, we see dispersion rising through the year, driven by metals' supply/demand dynamics, their exposure to the energy transition, China construction, and world manufacturing.



### **ETF** implementation ideas

Amundi Bloomberg Equal-Weight Commodity Ex-Agriculture UCITS ETF

Management fees: 0.30%\*

# **About Amundi**

Amundi, the leading European asset manager, ranking among the top 10 global players<sup>21</sup>, offers its 100 million clients - retail, institutional and corporate - a complete range of savings and investment solutions in active and passive management, in traditional or real assets.

With its six international investment hubs<sup>22</sup>, financial and extrafinancial research capabilities and long-standing commitment to responsible investment, Amundi is a key player in the asset management landscape. Amundi clients benefit from the expertise and advice of 5,400 employees in 35 countries.

A subsidiary of the Crédit Agricole group and listed on the stock exchange, Amundi currently manages more than €1.9 trillion of assets<sup>23</sup>.

#### **About Amundi ETF, Indexing and Smart Beta**

Amundi ETF, Indexing and Smart Beta is one of Amundi's strategic business areas. With over 30 years of expertise in index solutions replication and development, Amundi is the European leading UCITS ETF provider and a partner of choice in index management, recognised for its innovation and competitiveness.

The platform is also known for its ability to develop Smart Beta & Factor Investing solutions. Responsible investment is one of the platform's strengths, not only for open funds but also for ESG and climate solutions. The business line manages over €319 billion of assets<sup>23</sup>.

Amundi offers over 300 ETFs across all main asset classes, geographic regions and a large number of sectors and themes. Amundi is leading the ESG transformation and its ETF, Indexing and Smart Beta platform is known for its wide range of high-quality and cost-effective ESG solutions.

#### Led and coordinated by:

Marion POUGET, Head of Global Content Marketing, Amundi ETF, Indexing and Smart Beta Laura SERAFINI, Head of ETF Content Marketing UK, Amundi ETF, Indexing and Smart Beta Richard FERRARIS, Senior Content Marketing Manager, Amundi ETF, Indexing and Smart Beta Tobias HILTON, Marketing Content, Amundi ETF, Indexing and Smart Beta

#### With special thanks for the support to:

Claudia BERTINO, Head of Amundi Investment Insights & Publishing, Amundi Investment Institute

Ujjwal DHINGRA, Investment Insights & Client Division Specialist, Amundi Investment Institute

Vincent DENOISEUX, Head of Investment Strategy, Amundi ETF, Indexing and Smart Beta

Ida TROUSSIEUX, Investment Strategy, Amundi ETF, Indexing and Smart Beta

#### With the contribution of:

Olivier GENIN, Benoit SOREL, Mehdi BALAFREJ, Sylvain BROUILLARD, Charlotte DE LA BERGE, Gaëtan DELCULEE, Raphael DIETERLEN, Miriam OUCOUC, Laurent TROTTIER



### **Footnotes**

- \* Management fees refer to the management fees and other administrative or operating costs of the fund. For more information regarding all the costs supported by the fund, please refer to its Key Information Document (KID). Transaction cost and commissions may occur when trading ETF.
- \*\* Total Expense Ratio (TER) is a measure that compares the ongoing costs (all taxes included) charged to a ETC against the value of that ETC's assets. For more information about all the costs of investing in the ETC, please refer to its Key Information Document (KID). Transaction cost and commissions may occur when trading ETCs.
- 1 Past market trends are not reliable indicators of future ones.
- 2 Magnificent 7 refers to a set of seven mega-cap tech stocks: Alphabet, Amazon.com, Apple Inc, Meta Platforms, Microsoft Corp, NVIDIA and Tesla.
- 3 Diversification does not guarantee a profit or protect against a loss.
- 4 Past market trends are not reliable indicators of future ones.
- 5 Past performance is not a reliable indicator of future returns.
- 6 Amundi Investment Institute estimates
- 7 Past market trends are not reliable indicators of future ones.
- 8 Past market trends are not reliable indicators of future ones.
- 9 The ECB's pandemic emergency purchase programme (PEPP) is a non-standard monetary policy measure initiated in March 2020 to counter the risks to monetary policy caused by the Covid-19 pandemic.
- 10 S&P Global Ratings, 12 December 2023
- 11 Diversification does not guarantee a profit or protect against a loss.
- 12 Source: IMARC Group, https://www.imarcgroup.com/global-robotics-market

- 13 Source: Grand View Research, https://www. grandviewresearch.com/industry-analysis/artificialintelligence-ai-market
- 14 Source: PWC, https://www.pwc.com/gx/en/issues/data-and-analytics/publications/artificial-intelligence-study.html
- 15 Source: IEA, https://www.iea.org/reports/net-zero-by-2050
- 16 Source: IRENA, https://www.irena.org/-/media/Files/IRENA/ Agency/Publication/2022/Aug/IRENA\_Bioenergy\_for\_the\_ transition\_2022.pdf?rev=875a997481f04168b17499f1e5dc1473
- 17 Source: European Commission, https://commission.europa. eu/strategy-and-policy/priorities-2019-2024/europeangreen-deal/delivering-european-green-deal\_en
- 18 Source: IEA, https://www.iea.org/reports/net-zero-by-2050
- 19 Source: Amundi Institute, https://research-center.amundi. com/article/2024-responsible-investment-views
- 20 Diversification does not guarantee a profit or protect against a loss.
- 21 Source: IPE "Top 500 Asset Managers" published in June 2023, based on AUM at 31 December 2022
- 22 Boston, Dublin, London, Milan, Paris and Tokyo
- 23 Amundi data as at 30/09/2023



# **Risk Indicators**

#### **Risk Indicator**



Lower Risk

Higher Risk



The risk indicator assumes you keep the product for 3 years

Amundi Index MSCI World SRI PAB UCITS ETF DR (C)         LUB249056297         4           Amundi Index MSCI World SRI PAB UCITS ETF DR - HEDGED EUR (C)         LU1437018168         2           Amundi Index Euro Corporate SRI UCITS ETF DR (C)         LU1437018168         2           Amundi Index Euro Corporate SRI UCITS ETF DR (D)         LU1737653987         2           Amundi Index Euro Corporate SRI UCITS ETF DR - Hedged USD (C)         LU1781541252         4           Amundi MSCI Japan UCITS ETF Acc         LU1781541252         4           Amundi MSCI Japan UCITS ETF GBP Hedged Acc         LU1781541662         4           Amundi MSCI Japan UCITS ETF GBP Hedged Acc         LU178154662         4           Amundi MSCI Japan UCITS ETF GBP Hedged Dist         LU1253056387         4           Amundi MSCI Emerging Markets II UCITS ETF Acc         LU12573966905         4           Amundi MSCI Emerging Markets II UCITS ETF Acc         LU185104261         3           Amundi US Treasury Bond 7-10Y UCITS ETF E BUR Hedged Acc         LU1407888137         3           Amundi US Treasury Bond 7-10Y UCITS ETF Acc         LU1407888137         3           Amundi US Treasury Bond 7-10Y UCITS ETF E BUR Hedged Acc         LU1407888137         3           Amundi US Treasury Bond 7-10Y UCITS ETF GBP Hedged Dist         LU1407888483         3           Amundi US	ETF Name	ISIN	Risk Indicator
Amundi Index MSCI World SRI PAB UCITS ETF DR (C)         LUI86II34382         4           Amundi Index MSCI World SRI PAB UCITS ETF DR (C)         LUI249056297         4           Amundi Index Euro Corporate SRI UCITS ETF DR (C)         LUI437018168         2           Amundi Index Euro Corporate SRI UCITS ETF DR (D)         LUI246933884         3           Amundi Index Euro Corporate SRI UCITS ETF DR - Hedged USD (C)         LUI781541252         4           Amundi MSCI Japan UCITS ETF Acc         LUI781541252         4           Amundi MSCI Japan UCITS ETF DBH         LUI781541822         4           Amundi MSCI Japan UCITS ETF GBH Hedged Acc         LUI781541822         4           Amundi MSCI Japan UCITS ETF GBH Hedged Dist         LUI233056397         4           Amundi MSCI Japan UCITS ETF EUR Hedged Dist         LUI2573967036         4           Amundi MSCI Emerging Markets II UCITS ETF Dist         LUI573966905         4           Amundi US Treasury Bond 7-10Y UCITS ETF EUR Hedged Acc         LUI68046261         3           Amundi US Treasury Bond 7-10Y UCITS ETF EUR Hedged Acc         LUI40788817         3           Amundi US Treasury Bond 7-10Y UCITS ETF Acc         LUI40788803         3           Amundi US Treasury Bond 7-10Y UCITS ETF GBP Hedged Dist         LUI40788803         3           Amundi US Treasury Bond 7-10Y UCITS ETF G	Amundi MSCI Em Asia UCITS ETF - EUR (C)	LU1681044480	4
Amundi Index MSCI World SRI PAB UCITS ETF DR - HEDGED EUR (C)         LU249956297         4           Amundi Index Euro Corporate SRI UCITS ETF DR (C)         LU14370B1868         2           Amundi Index Euro Corporate SRI UCITS ETF DR (D)         LU1737653987         2           Amundi Index Euro Corporate SRI UCITS ETF DR - Hedged USD (C)         LU2469335884         3           Amundi MSCI Japan UCITS ETF Acc         LU1781641252         4           Amundi MSCI Japan UCITS ETF Dist         LU2090063673         4           Amundi MSCI Japan UCITS ETF BR Hedged Acc         LU78154682         4           Amundi MSCI Japan UCITS ETF BR Hedged Dist         LU233056387         4           Amundi MSCI Benerging Markets II UCITS ETF EUR Hedged Dist         LU2573967036         4           Amundi MSCI Emerging Markets II UCITS ETF Dist         LU2573966905         4           Amundi USC Treesury Bond Markets II UCITS ETF EUR Hedged Acc         LU168104261         3           Amundi US Treesury Bond 7-10V UCITS ETF EUR Hedged Acc         LU140788137         3           Amundi US Treesury Bond 7-10V UCITS ETF EUR Hedged Dist         LU140788903         3           Amundi US Treesury Bond 7-10V UCITS ETF Dist         LU1407888483         3           Amundi US Treesury Bond 7-10V UCITS ETF GBP Hedged Dist         LU1407888483         3           Amun	Amundi MSCI Em Asia UCITS ETF - USD (C)	LU1681044563	4
Amundi Index Euro Corporate SRI UCITS ETF DR (C)         LU1437018168         2           Amundi Index Euro Corporate SRI UCITS ETF DR (D)         LU1737653987         2           Amundi Index Euro Corporate SRI UCITS ETF DR - Hedged USD (C)         LU2469335884         3           Amundi MSCI Japan UCITS ETF Acc         LU1781541252         4           Amundi MSCI Japan UCITS ETF Dist         LU2090063673         4           Amundi MSCI Japan UCITS ETF GBP Hedged Acc         LU781541682         4           Amundi MSCI Japan UCITS ETF EUR Hedged Dist         LU2373967036         4           Amundi MSCI Emerging Markets II UCITS ETF Acc         LU2573966905         4           Amundi USC Temerging Markets II UCITS ETF Dist         LU1681046261         3           Amundi USC Treasury Bond 7-10V UCITS ETF EUR Hedged Acc         LU1407888137         3           Amundi US Treasury Bond 7-10V UCITS ETF EAC         LU1407888137         3           Amundi US Treasury Bond 7-10V UCITS ETF Acc         LU1407888137         3           Amundi US Treasury Bond 7-10V UCITS ETF Dist         LU140788053         3           Amundi US Treasury Bond 7-10V UCITS ETF Dist         LU140788053         3           Amundi US Treasury Bond 7-10V UCITS ETF Dist         LU140788053         3           Amundi US Treasury Bond 7-10V UCITS ETF Dist         LU1407	Amundi Index MSCI World SRI PAB UCITS ETF DR (C)	LU1861134382	4
Amundi Index Euro Corporate SRI UCITS ETF DR (D)         LU737653987         2           Amundi Index Euro Corporate SRI UCITS ETF DR - Hedged USD (C)         LU2469335884         3           Amundi MSCI Japan UCITS ETF Acc         LU781541252         4           Amundi MSCI Japan UCITS ETF Dist         LU2090063673         4           Amundi MSCI Japan UCITS ETF EUR Hedged Acc         LU781541682         4           Amundi MSCI Japan UCITS ETF EUR Hedged Dist         LU2133056387         4           Amundi MSCI Emerging Markets II UCITS ETF Acc         LU2573967036         4           Amundi MSCI Emerging Markets II UCITS ETF Dist         LU257396903         4           Amundi Euro Covernment Tilted Green Bond UCITS ETF Acc         LU1407888137         3           Amundi US Treasury Bond 7-10Y UCITS ETF EUR Hedged Acc         LU1407888913         3           Amundi US Treasury Bond 7-10Y UCITS ETF Dist         LU1407888933         3           Amundi US Treasury Bond 7-10Y UCITS ETF Dist         LU1407888483         3           Amundi US Treasury Bond 7-10Y UCITS ETF GBP Hedged Dist         LU1407888483         3           Amundi US Treasury Bond 7-10Y UCITS ETF Dist HKD Hedged Acc         LU1407888483         3           Amundi Index MSCI Europe ESG Broad CTB UCITS ETF DR - EUR (C)         LU1681042609         5           Amundi Index MSCI	Amundi Index MSCI World SRI PAB UCITS ETF DR - HEDGED EUR (C)	LU2249056297	4
Amundi Index Euro Corporate SRI UCITS ETF DR - Hedged USD (C)  Amundi MSCI Japan UCITS ETF Acc  Amundi MSCI Japan UCITS ETF Dist  Amundi MSCI Japan UCITS ETF GBP Hedged Acc  Amundi MSCI Japan UCITS ETF GBP Hedged Acc  Amundi MSCI Japan UCITS ETF GBP Hedged Dist  Amundi MSCI Emerging Markets II UCITS ETF Acc  Amundi MSCI Emerging Markets II UCITS ETF Dist  Amundi MSCI Emerging Markets II UCITS ETF Dist  Amundi US Treasury Bond 7-10Y UCITS ETF EUR Hedged Dist  Amundi US Treasury Bond 7-10Y UCITS ETF Acc  Amundi US Treasury Bond 7-10Y UCITS ETF Acc  Amundi US Treasury Bond 7-10Y UCITS ETF Dist  Amundi US Treasury Bond 7-10Y UCITS ETF Dist  Amundi US Treasury Bond 7-10Y UCITS ETF Acc  Amundi US Treasury Bond 7-10Y UCITS ETF Dist  Amundi US Treasury Bond 7-10Y UCITS ETF DR- EUR (C)  Amundi Index MSCI Europe ESG Broad CTB UCITS ETF DR - EUR (C)  Amundi Index MSCI Europe ESG Broad CTB UCITS ETF DR - EUR (C)  Amundi Index MSCI Europe ESG Broad CTB UCITS ETF DR - EUR (C)  Amundi Index MSCI Europe ESG Broad CTB UCITS ETF DR - EUR (C)  Amundi Index MSCI Europe ESG Broad CTB UCITS ETF DR - EUR (C)  Amundi Index MSCI Europe ESG Broad CTB UCITS ETF DR - EUR (C)  Amundi Index MSCI Europe ESG Broad CTB UCITS ETF DR - EUR (C)  Amundi Index MSCI Europe ESG Broad CTB UCITS ETF DR - EUR (C)	Amundi Index Euro Corporate SRI UCITS ETF DR (C)	LU1437018168	2
Amundi MSCI Japan UCITS ETF Acc         LU781541252         4           Amundi MSCI Japan UCITS ETF Dist         LU2909063673         4           Amundi MSCI Japan UCITS ETF GBP Hedged Acc         LU781541682         4           Amundi MSCI Japan UCITS ETF EUR Hedged Dist         LU2573967036         4           Amundi MSCI Emerging Markets II UCITS ETF Acc         LU2573967036         4           Amundi MSCI Emerging Markets II UCITS ETF Dist         LU2573966905         4           Amundi Euro Government Tilted Green Bond UCITS ETF Acc         LU1681046261         3           Amundi US Treasury Bond 7-10V UCITS ETF EUR Hedged Acc         LU1470888137         3           Amundi US Treasury Bond 7-10V UCITS ETF Dist         LU1407888053         3           Amundi US Treasury Bond 7-10V UCITS ETF Dist         LU1407888053         3           Amundi US Treasury Bond 7-10V UCITS ETF BUR Hedged Dist         LU1407888483         3           Amundi US Treasury Bond 7-10V UCITS ETF HKD Hedged Acc         LU1407888483         3           Amundi Index MSCI Europe ESG Broad CTB UCITS ETF DR - EUR (C)         LU1681042609         5           Amundi Index MSCI Europe ESG Broad CTB UCITS ETF DR - EUR (D)         LU2678230652         5           Lycer Core STOXX Europe 600 (DR) - UCITS ETF DR - EUR (D)         LU0908500753         4	Amundi Index Euro Corporate SRI UCITS ETF DR (D)	LU1737653987	2
Amundi MSCI Japan UCITS ETF Dist       LU2090063673       4         Amundi MSCI Japan UCITS ETF CBP Hedged Acc       LU1781541682       4         Amundi MSCI Japan UCITS ETF EUR Hedged Dist       LU233056387       4         Amundi MSCI Emerging Markets II UCITS ETF Acc       LU2573967036       4         Amundi MSCI Emerging Markets II UCITS ETF Dist       LU2573966905       4         Amundi Euro Government Tilted Green Bond UCITS ETF Acc       LU1681046261       3         Amundi US Treasury Bond 7-10Y UCITS ETF EUR Hedged Acc       LU1407888137       3         Amundi US Treasury Bond 7-10Y UCITS ETF Dist       LU1407889053       3         Amundi US Treasury Bond 7-10Y UCITS ETF Dist       LU1407888483       3         Amundi US Treasury Bond 7-10Y UCITS ETF GBP Hedged Dist       LU1407888483       3         Amundi US Treasury Bond 7-10Y UCITS ETF HKD Hedged Acc       LU2338178481       3         Amundi US Treasury Bond 7-10Y UCITS ETF DR - EUR (C)       LU1681042609       5         Amundi Index MSCI Europe ESG Broad CTB UCITS ETF DR - EUR (D)       LU2678230652       5         Amundi Index MSCI Europe ESG Broad CTB UCITS ETF DR - EUR (D)       LU0908500753       4	Amundi Index Euro Corporate SRI UCITS ETF DR - Hedged USD (C)	LU2469335884	3
Amundi MSCI Japan UCITS ETF GBP Hedged Acc       LU1781541682       4         Amundi MSCI Japan UCITS ETF EUR Hedged Dist       LU2133056387       4         Amundi MSCI Emerging Markets II UCITS ETF Acc       LU2573967036       4         Amundi MSCI Emerging Markets II UCITS ETF Dist       LU2573966905       4         Amundi Euro Government Tilted Green Bond UCITS ETF Acc       LU1681046261       3         Amundi US Treasury Bond 7-10Y UCITS ETF EUR Hedged Acc       LU1407888137       3         Amundi US Treasury Bond 7-10Y UCITS ETF Dist       LU1407888915       3         Amundi US Treasury Bond 7-10Y UCITS ETF Dist       LU1407888053       3         Amundi US Treasury Bond 7-10Y UCITS ETF GBP Hedged Dist       LU1407888483       3         Amundi US Treasury Bond 7-10Y UCITS ETF GBP Hedged Acc       LU1681042609       5         Amundi Index MSCI Europe ESC Broad CTB UCITS ETF DR - EUR (C)       LU1681042609       5         Amundi Index MSCI Europe ESC Broad CTB UCITS ETF DR - EUR (D)       LU2678230652       5         Lyxor Core STOXX Europe 600 (DR) - UCITS ETF Acc       LU0908500753       4	Amundi MSCI Japan UCITS ETF Acc	LU1781541252	4
Amundi MSCI Japan UCITS ETF EUR Hedged Dist       LU2i33056387       4         Amundi MSCI Emerging Markets II UCITS ETF Acc       LU2573967036       4         Amundi MSCI Emerging Markets II UCITS ETF Dist       LU2573966905       4         Amundi Euro Government Tilted Green Bond UCITS ETF Acc       LU1681046261       3         Amundi US Treasury Bond 7-10Y UCITS ETF EUR Hedged Acc       LU1407888137       3         Amundi US Treasury Bond 7-10Y UCITS ETF Dist       LU1407888953       3         Amundi US Treasury Bond 7-10Y UCITS ETF Dist       LU1407888483       3         Amundi US Treasury Bond 7-10Y UCITS ETF GBP Hedged Dist       LU1407888483       3         Amundi US Treasury Bond 7-10Y UCITS ETF LKD Hedged Acc       LU2338178481       3         Amundi Index MSCI Europe ESG Broad CTB UCITS ETF DR - EUR (C)       LU1681042609       5         Amundi Index MSCI Europe ESG Broad CTB UCITS ETF DR - EUR (D)       LU2678230652       5         Lycor Core STOXX Europe 600 (DR) - UCITS ETF Acc       LU0908500753       4	Amundi MSCI Japan UCITS ETF Dist	LU2090063673	4
Amundi MSCI Emerging Markets II UCITS ETF Acc Amundi MSCI Emerging Markets II UCITS ETF Dist LU2573966905 Amundi Euro Government Tilted Green Bond UCITS ETF Acc LU1681046261 3 Amundi US Treasury Bond 7-10Y UCITS ETF EUR Hedged Acc LU1407888137 3 Amundi US Treasury Bond 7-10Y UCITS ETF Dist LU1407888053 3 Amundi US Treasury Bond 7-10Y UCITS ETF Dist LU1407888053 3 Amundi US Treasury Bond 7-10Y UCITS ETF GBP Hedged Dist LU1407888483 3 Amundi US Treasury Bond 7-10Y UCITS ETF F GBP Hedged Acc LU1407888483 3 Amundi US Treasury Bond 7-10Y UCITS ETF F GBP Hedged Acc LU1407888653 3 Amundi US Treasury Bond 7-10Y UCITS ETF F DR - EUR (C) LU1681042609 5 Amundi Index MSCI Europe ESG Broad CTB UCITS ETF DR - EUR (D) LU2678230652 5 LU2678230652 5 LU0908500753 4	Amundi MSCI Japan UCITS ETF GBP Hedged Acc	LU1781541682	4
Amundi MSCI Emerging Markets II UCITS ETF Dist       LU2573966905       4         Amundi Euro Government Tilted Green Bond UCITS ETF Acc       LU1681046261       3         Amundi US Treasury Bond 7-10Y UCITS ETF EUR Hedged Acc       LU1407888137       3         Amundi US Treasury Bond 7-10Y UCITS ETF Acc       LU1407887915       3         Amundi US Treasury Bond 7-10Y UCITS ETF Dist       LU1407888053       3         Amundi US Treasury Bond 7-10Y UCITS ETF GBP Hedged Dist       LU1407888483       3         Amundi US Treasury Bond 7-10Y UCITS ETF HKD Hedged Acc       LU2338178481       3         Amundi Index MSCI Europe ESG Broad CTB UCITS ETF DR - EUR (C)       LU1681042609       5         Amundi Index MSCI Europe ESG Broad CTB UCITS ETF DR - EUR (D)       LU2678230652       5         Lycor Core STOXX Europe 600 (DR) - UCITS ETF Acc       LU0908500753       4	Amundi MSCI Japan UCITS ETF EUR Hedged Dist	LU2133056387	4
Amundi Euro Government Tilted Green Bond UCITS ETF Acc LU1681046261 3 Amundi US Treasury Bond 7-10Y UCITS ETF EUR Hedged Acc LU1407888137 3 Amundi US Treasury Bond 7-10Y UCITS ETF Acc LU1407887915 3 Amundi US Treasury Bond 7-10Y UCITS ETF Dist LU1407888053 3 Amundi US Treasury Bond 7-10Y UCITS ETF GBP Hedged Dist LU1407888483 3 Amundi US Treasury Bond 7-10Y UCITS ETF HKD Hedged Acc LU1407888483 3 Amundi Index MSCI Europe ESG Broad CTB UCITS ETF DR - EUR (C) LU1681042609 5 Amundi Index MSCI Europe ESG Broad CTB UCITS ETF DR - EUR (D) LU2678230652 5 Lyxor Core STOXX Europe 600 (DR) - UCITS ETF Acc LU1681042609 4	Amundi MSCI Emerging Markets II UCITS ETF Acc	LU2573967036	4
Amundi US Treasury Bond 7-10Y UCITS ETF EUR Hedged Acc LU1407888137 3 Amundi US Treasury Bond 7-10Y UCITS ETF Acc LU1407887915 3 Amundi US Treasury Bond 7-10Y UCITS ETF Dist LU1407888053 3 Amundi US Treasury Bond 7-10Y UCITS ETF GBP Hedged Dist LU1407888483 3 Amundi US Treasury Bond 7-10Y UCITS ETF HKD Hedged Acc LU12338178481 3 Amundi Index MSCI Europe ESG Broad CTB UCITS ETF DR - EUR (C) LU1681042609 5 Amundi Index MSCI Europe ESG Broad CTB UCITS ETF DR - EUR (D) LU2678230652 5 Lyxor Core STOXX Europe 600 (DR) - UCITS ETF Acc LU0908500753 4	Amundi MSCI Emerging Markets II UCITS ETF Dist	LU2573966905	4
Amundi US Treasury Bond 7-10Y UCITS ETF Acc LU1407887915 3 Amundi US Treasury Bond 7-10Y UCITS ETF Dist LU1407888483 3 Amundi US Treasury Bond 7-10Y UCITS ETF GBP Hedged Dist LU1407888483 3 Amundi US Treasury Bond 7-10Y UCITS ETF HKD Hedged Acc LU2338178481 3 Amundi Index MSCI Europe ESC Broad CTB UCITS ETF DR - EUR (C) LU1681042609 5 Amundi Index MSCI Europe ESC Broad CTB UCITS ETF DR - EUR (D) LU2678230652 5 Lyxor Core STOXX Europe 600 (DR) - UCITS ETF Acc LU0908500753 4	Amundi Euro Government Tilted Green Bond UCITS ETF Acc	LU1681046261	3
Amundi US Treasury Bond 7-10Y UCITS ETF Dist  Amundi US Treasury Bond 7-10Y UCITS ETF GBP Hedged Dist  Amundi US Treasury Bond 7-10Y UCITS ETF GBP Hedged Acc  Amundi US Treasury Bond 7-10Y UCITS ETF HKD Hedged Acc  Amundi Index MSCI Europe ESG Broad CTB UCITS ETF DR - EUR (C)  Amundi Index MSCI Europe ESG Broad CTB UCITS ETF DR - EUR (D)  LU2678230652  5  Lyxor Core STOXX Europe 600 (DR) - UCITS ETF Acc  LU0908500753  4	Amundi US Treasury Bond 7-10Y UCITS ETF EUR Hedged Acc	LU1407888137	3
Amundi US Treasury Bond 7-10Y UCITS ETF GBP Hedged Dist  Amundi US Treasury Bond 7-10Y UCITS ETF HKD Hedged Acc  Amundi Index MSCI Europe ESG Broad CTB UCITS ETF DR - EUR (C)  Amundi Index MSCI Europe ESG Broad CTB UCITS ETF DR - EUR (D)  LU2338178481  5  LU1407888483  LU1407888483  LU2338178481  LU1681042609  5  LU1681042609  5  LU2678230652  5  LU2678230652  4	Amundi US Treasury Bond 7-10Y UCITS ETF Acc	LU1407887915	3
Amundi US Treasury Bond 7-10Y UCITS ETF HKD Hedged Acc  Amundi Index MSCI Europe ESG Broad CTB UCITS ETF DR - EUR (C)  Amundi Index MSCI Europe ESG Broad CTB UCITS ETF DR - EUR (D)  LU2678230652  5  Lyxor Core STOXX Europe 600 (DR) - UCITS ETF Acc  LU0908500753  4	Amundi US Treasury Bond 7-10Y UCITS ETF Dist	LU1407888053	3
Amundi Index MSCI Europe ESG Broad CTB UCITS ETF DR - EUR (C)  Amundi Index MSCI Europe ESG Broad CTB UCITS ETF DR - EUR (D)  LU2678230652  5  Lyxor Core STOXX Europe 600 (DR) - UCITS ETF Acc  LU0908500753  4	Amundi US Treasury Bond 7-10Y UCITS ETF GBP Hedged Dist	LU1407888483	3
Amundi Index MSCI Europe ESG Broad CTB UCITS ETF DR - EUR (D)         LU2678230652         5           Lyxor Core STOXX Europe 600 (DR) - UCITS ETF Acc         LU0908500753         4	Amundi US Treasury Bond 7-10Y UCITS ETF HKD Hedged Acc	LU2338178481	3
Lyxor Core STOXX Europe 600 (DR) - UCITS ETF Acc LU0908500753 4	Amundi Index MSCI Europe ESG Broad CTB UCITS ETF DR - EUR (C)	LU1681042609	5
	Amundi Index MSCI Europe ESG Broad CTB UCITS ETF DR - EUR (D)	LU2678230652	5
Lyxor Core STOXX Europe 600 (DR) - UCITS ETF Monthly Hedged to EUR - Dist LU1574142243 4	Lyxor Core STOXX Europe 600 (DR) - UCITS ETF Acc	LU0908500753	4
	Lyxor Core STOXX Europe 600 (DR) - UCITS ETF Monthly Hedged to EUR - Dist	LU1574142243	4

The summary risk indicator is a guide to the level of risk of this product compared to other products. It shows how likely it is that the product will lose money because of movement in the markets or because we are not able to pay you.

Beside the risks included in the risk indicator, other risks may affect the Sub-Fund's performance. For further information, please refer to the prospectus of the fund.

Please note that the funds will not necessarily be registered or authorized in all jurisdictions or be available to all investors.

### **Risk Indicators (cont'd)**

#### **Risk Indicator**



Lower Risk

ligher Risk



The risk indicator assumes you keep the product for 3 years

ETF Name	ISIN	Risk Indicator
Amundi EUR Corporate Bond Climate Net Zero Ambition PAB UCITS ETF Acc	LU1829219127	2
Amundi Physical Gold ETC (C )	FR0013416716	4
Amundi Bloomberg Equal-weight Commodity ex-Agriculture UCITS ETF Acc	LU1829218749	4
Amundi Bloomberg Equal-weight Commodity ex-Agriculture UCITS ETF Daily Hedged to EUR - Acc	LU1900069219	4
Amundi EUR Corporate Bond UCITS ETF DR – EUR (D)	LU1931975079	2
Amundi EUR Corporate Bond UCITS ETF DR – EUR (C)	LU2089238625	2
Amundi MSCI World ESG Climate Net Zero Ambition CTB UCITS ETF DIST	IE000PB4LRO2	4
Amundi MSCI World ESG Climate Net Zero Ambition CTB UCITS ETF ACC	IE0001GSQ2O9	4
Amundi Index US Corp SRI UCITS ETF DR - USD (C)	LU1806495575	3
Amundi Index US Corp SRI UCITS ETF DR - HEDGED EUR (D)	LU2297533809	3
Amundi MSCI Robotics & Al ESG Screened UCITS ETF Acc	LU1861132840	5
Amundi US Treasury Bond Long Dated UCITS ETF Dist	LU1407890620	4
Amundi US Treasury Bond Long Dated UCITS ETF EUR Hedged Dist	LU1407890976	4
Amundi US Treasury Bond Long Dated UCITS ETF Acc	LU1407890547	4
Amundi US Treasury Bond Long Dated UCITS ETF HKD Hedged Dist	LU2338178648	4
Amundi US Treasury Bond Long Dated UCITS ETF GBP Hedged Dist	LU1407891271	4
Amundi MSCI New Energy ESG Screened UCITS ETF Dist	FR0010524777	5
Amundi MSCI New Energy ESG Screened UCITS ETF Acc	FR0014002CG3	5
Amundi MSCI EM Latin America UCITS ETF - EUR (C)	LU1681045024	5
Amundi MSCI Em Latin America UCITS ETF - USD (C)	LU1681045297	5
Amundi MSCI Brazil UCITS ETF Acc	LU1900066207	6
Amundi S&P 500 Equal Weight ESG Leaders UCITS ETF DR - USD (A)	IE000LAP5Z18	5
Amundi S&P 500 Equal Weight ESG Leaders UCITS ETF Acc EUR Hedged	IE000M86QRT4	5

The summary risk indicator is a guide to the level of risk of this product compared to other products. It shows how likely it is that the product will lose money because of movement in the markets or because we are not able to pay you. Beside the risks included in the risk indicator, other risks may affect the Sub-Fund's performance. For further information, please refer to the prospectus of the fund.

Please note that the funds will not necessarily be registered or authorized in all jurisdictions or be available to all investors.

### **Risk Indicators (cont'd)**





Lower Risk

Higher Risk



The risk indicator assumes you keep the product for 3 years

ETF Name	ISIN	Risk Indicator
Amundi Euro Government Bond 5-7Y UCITS ETF Acc	LU1287023003	3
Amundi Euro Government Bond 5-7Y UCITS ETF Dist	LU2090062865	3
Amundi MSCI Japan ESG Climate Net Zero Ambition CTB UCITS ETF EUR Acc	LU1602144732	4
Amundi MSCI Japan ESG Climate Net Zero Ambition CTB UCITS ETF - Hedged EUR (C)	LU2490201840	4
Amundi MSCI Japan ESG Climate Net Zero Ambition CTB UCITS ETF JPY Acc	LU1602144815	4
Amundi MSCI Japan ESG Climate Net Zero Ambition CTB UCITS ETF GBP Dist	LU2668197069	4
Amundi MSCI Japan ESG Climate Net Zero Ambition CTB UCITS ETF Dist	LU2300294746	4
Amundi MSCI Emerging Ex China ESG Leaders Select UCITS ETF DR (C)	LU2345046655	4
Amundi Russell 2000 UCITS ETF - EUR (C)	LU1681038672	5
Amundi Russell 2000 UCITS ETF - USD (C)	LU1681038839	5
Amundi Global Aggregate Green Bond 1-10Y UCITS ETF Acc	LU1981859819	2
Amundi Global Aggregate Green Bond 1-10Y UCITS ETF CHF Hedged Acc	LU1981860668	2
Amundi Global Aggregate Green Bond 1-10Y UCITS ETF USD Hedged Acc	LU1981860239	3
Amundi Global Aggregate Green Bond 1-10Y UCITS ETF EUR Hedged Acc	LU1981860072	3
Amundi Global Aggregate Green Bond 1-10Y UCITS ETF Acc	LU1981859819	2
Amundi Global Aggregate Green Bond 1-10Y UCITS ETF CHF Hedged Dist	LU1981860742	2
Amundi Global Aggregate Green Bond 1-10Y UCITS ETF GBP Hedged Dist	LU1981860585	3
Amundi Index MSCI Emerging ESG Broad CTB UCITS ETF DR (C)	LU2109787049	4
Amundi Global BioEnergy ESG Screened UCITS ETF EUR Acc	LU1681046006	5
Amundi Global BioEnergy ESG Screened UCITS ETF USD Acc	LU1681046188	5
Amundi MSCI China Tech ESG Screened UCITS ETF EUR Acc	LU1681043912	5
Amundi MSCI China Tech ESG Screened UCITS ETF USD Acc	LU1681044050	5

# **Important information**

#### **Knowing your risk**

It is important for potential investors to evaluate the risks described below and in the fund's Key Information Document ("KID") and prospectus available on our website www.

**CAPITAL AT RISK** - ETFs are tracking instruments. Their risk profile is similar to a direct investment in the underlying index. Investors' capital is fully at risk and investors may not get back the amount originally invested.

**UNDERLYING RISK** - The underlying index of an ETF may be complex and volatile. For example, ETFs exposed to Emerging Markets carry a greater risk of potential loss than investment in Developed Markets as they are exposed to a wide range of unpredictable Emerging Market risks.

**REPLICATION RISK** - The fund's objectives might not be reached due to unexpected events on the underlying markets which will impact the index calculation and the efficient fund replication.

**COUNTERPARTY RISK -** Investors are exposed to risks resulting from the use of an OTC swap (over-the-counter) or securities lending with the respective counterparty(-ies). Counterparty(-ies) are credit institution(s) whose name(s) can be found on the fund's website amundietf.com. In line with the UCITS guidelines, the exposure to the counterparty cannot exceed 10% of the total assets of the fund.

**CURRENCY RISK** – An ETF may be exposed to currency risk if the ETF is denominated in a currency different to that of the underlying index securities it is tracking. This means that exchange rate fluctuations could have a negative or positive effect on returns.

**LIQUIDITY RISK** – There is a risk associated with the markets to which the ETF is exposed. The price and the value of investments are linked to the liquidity risk of the underlying index components. Investments can go up or down. In addition, on the secondary market liquidity is provided by registered market makers on the respective stock exchange where the

ETF is listed. On exchange, liquidity may be limited as a result of a suspension in the underlying market represented by the underlying index tracked by the ETF; a failure in the systems of one of the relevant stock exchanges, or other market-maker systems; or an abnormal trading situation or event.

**VOLATILITY RISK** – The ETF is exposed to changes in the volatility patterns of the underlying index relevant markets. The ETF value can change rapidly and unpredictably, and potentially move in a large magnitude, up or down.

**CONCENTRATION RISK** – Thematic ETFs select stocks or bonds for their portfolio from the original benchmark index. Where selection rules are extensive, it can lead to a more concentrated portfolio where risk is spread over fewer stocks than the original benchmark.

**CREDIT WORTHINESS** – The investors are exposed to the creditworthiness of the Issuer.

#### Important information

This material is solely for the attention of professional and eligible counterparties, as defined in Directive MIF 2014/65/UE of the European Parliament (where relevant, as implemented into UK law) acting solely and exclusively on their own account. It is not directed at retail clients. In Switzerland, it is solely for the attention of qualified investors within the meaning of Article 10 paragraph 3 a), b), c) and d) of the Federal Act on Collective Investment Scheme of June 23, 2006.

This information is not for distribution and does not constitute an offer to sell or the solicitation of any offer to buy any securities or services in the United States or in any of its territories or possessions subject to its jurisdiction to or for the benefit of any U.S. Person (as defined in the prospectus of the Funds or in the legal mentions section on www.amundi.com and www.amundietf.com. The Funds have not been registered in the United States under the Investment Company Act of 1940 and units/shares of the Funds are not registered in the United States under the Securities Act of 1933.

This material reflects the views and opinions of the individual authors at this date and in no way the official position or advices of any kind of these authors or of Amundi Asset Management nor any of its subsidiaries and thus does not engage the responsibility of Amundi Asset Management nor any of its subsidiaries nor of any of its officers or employees. This research is not an offer to sell or the solicitation of an offer to buy any security in any jurisdiction where such an offer or solicitation would be illegal. It is explicitly stated that this document has not been prepared by reference to the regulatory requirements that seek to promote independent financial analysis. It does not constitute a personal recommendation or take into account the particular investment objectives, financial situations, or needs of individual clients. Neither Amundi Asset Management nor any of its subsidiaries accept liability, whether direct or indirect, that may result from using any information contained in this document or from any decision taken the basis of the information contained in this document. Clients should consider whether any advice or recommendation in this research is suitable for their particular circumstances and, if appropriate, seek professional advice, including tax advice. Our salespeople, traders, and other professionals may provide oral or written market commentary or trading strategies to our clients and principal trading desks that reflect opinions that are contrary to the opinions expressed in this research. Our asset management area, principal trading desks and investing businesses may make investment decisions that are inconsistent with the recommendations or views expressed in this research.

This document is of a commercial nature. The funds described in this document (the "Funds") may not be available to all investors and may not be registered for public distribution with the relevant authorities in all countries. It is each investor's responsibility to ascertain that they are authorised to subscribe, or invest into this product. Prior to investing in the product, investors should seek independent financial, tax, accounting and legal advice.

This is a promotional and non-contractual information which should not be regarded as an investment advice or an investment recommendation, a solicitation of an investment, an offer or a purchase, from Amundi Asset Management ("Amundi") nor any of its subsidiaries.

The Funds are Amundi UCITS ETFs. The Funds can either be denominated as "Amundi ETF" or "Lyxor ETF". Amundi ETF designates the ETF business of Amundi.

Amundi UCITS ETFs are passively-managed index-tracking funds. The Funds are French, Luxembourg or Irish open ended mutual investment funds respectively approved by the French Autorité des Marchés Financiers, the Luxembourg Commission de Surveillance du Secteur Financier or the Central Bank of Ireland, and authorised for marketing of their units or shares in various European countries (the Marketing Countries) pursuant to the article 93 of the 2009/65/EC Directive.

The Funds can be French Fonds Communs de Placement (FCPs) and also be sub-funds of the following umbrella structures:

#### For Amundi ETF:

- Amundi Index Solutions, Luxembourg SICAV, RCS B206810, located 5, allée Scheffer, L-2520, managed by Amundi Luxembourg S.A.
- Amundi ETF ICAV: open-ended umbrella Irish collective asset-management vehicle established under the laws of Ireland and authorized for public distribution by the Central Bank of Ireland. The management company of the Fund is Amundi Ireland Limited, 1 George's Quay Plaza, George's Quay, Dublin 2, D02 V002, Ireland. Amundi Ireland Limited is authorised and regulated by the Central Bank of Ireland

#### For Lyxor ETF:

- Multi Units France, French SICAV, RCS 441 298 163, located 91-93, boulevard Pasteur, 75015 Paris, France, managed by Amundi Asset Management
- Multi Units Luxembourg, RCS B115129 and Lyxor Index Fund, RCS B117500, both Luxembourg SICAV located 9, rue de Bitbourg, L-1273 Luxembourg, and managed by Amundi Asset Management
- Lyxor SICAV, Luxembourg SICAV, RCS B140772, located 5, Allée Scheffer, L-2520 Luxembourg, managed by Amundi Luxembourg S.A.

Before any subscriptions, the potential investor must read the offering documents (KID and prospectus) of the Funds. The prospectus in French for French UCITS ETFs, and in English for Luxembourg UCITS ETFs and Irish UCITS ETFs, and the KID in the local languages of the Marketing Countries are available free of charge on www.amundi.com, www.amundi.ie or www.amundietf.com. They are also available from the headquarters

of Amundi Luxembourg S.A. (as the management company of Amundi Index Solutions and Lyxor SICAV), or the headquarters of Amundi Asset Management (as the management company of Amundi ETF French FCPs, Multi Units Luxembourg, Multi Units France and Lyxor Index Fund), or at the headquarters of Amundi Ireland Limited (as the management company of Amundi ETF ICAV). For more information related to the stocks exchanges where the ETF is listed please refer to the fund's webpage on amundietf.com.

Investment in a fund carries a substantial degree of risk (i.e. risks are detailed in the KID and prospectus). Past Performance does not predict future returns. Investment return and the principal value of an investment in funds or other investment product may go up or down and may result in the loss of the amount originally invested. All investors should seek professional advice prior to any investment decision, in order to determine the risks associated with the investment and its suitability.

It is the investor's responsibility to make sure his/her investment is in compliance with the applicable laws she/he depends on, and to check if this investment is matching his/her investment objective with his/her patrimonial situation (including tax aspects).

Please note that the management companies of the Funds may de-notify arrangements made for marketing as regards units/shares of the Fund in a Member State of the EU or the UK in respect of which it has made a notification.

A summary of information about investors' rights and collective redress mechanisms can be found in English on the regulatory page at https://about.amundi.com/Metanav-Footer/Footer/Quick-Links/Legal-documentation with respect to Amundi ETFs.

This document was not reviewed, stamped or approved by any financial authority.

This document is not intended for and no reliance can be placed on this document by persons falling outside of these categories in the below mentioned jurisdictions. In jurisdictions other than those specified below, this document is for the sole use of the professional clients and intermediaries to whom it is addressed. It is not to be distributed to the public or to other third parties and the use of the information provided by anyone other than the addressee is not authorised.

This material is based on sources that Amundi and/or any of her subsidiaries consider to be reliable at the time of publication. Data, opinions and analysis may be changed without notice. Amundi and/or any of her subsidiaries accept no liability whatsoever, whether direct or indirect, that may arise from the use of information contained in this material. Amundi and/or any of her subsidiaries can in no way be held responsible for any decision or investment made on the basis of information contained in this material.

Updated composition of the product's investment portfolio is available on www.amundietf.com. Units of a specific UCITS ETF managed by an asset manager and purchased on the secondary market cannot usually be sold directly back to the asset manager itself. Investors must buy and sell units on a secondary market with the assistance of an intermediary (e.g. a stockbroker) and may incur fees for doing so. In addition, investors may pay more than the current net asset value when buying units and may receive less than the current net asset value when selling them.

Indices and the related trademarks used in this document are the intellectual property of index sponsors and/or its licensors. The indices are used under license from index sponsors. The Funds based on the indices are in no way sponsored, endorsed, sold or promoted by index sponsors and/or its licensors and neither index sponsors nor its licensors shall have any liability with respect thereto. The indices referred to herein (the "Index" or the "Indices") are neither sponsored, approved or sold by Amundi nor any of its subsidiaries. Neither Amundi nor any of its subsidiaries shall assume any responsibility in this respect.

AMUNDI PHYSICAL GOLD ETC (the "ETC") is a series of debt securities governed by Irish Law and issued by Amundi Physical Metals plc, a dedicated Irish vehicle (the "Issuer"). The Base Prospectus, and supplement to the Base Prospectus, of the ETC has been approved by the Central Bank of Ireland (the "Central" Bank"), as competent authority under the Prospectus Directive. Pursuant to the Directive Prospective Regulation, the ETC is described in a Key Information Document (KID), final terms and Base Prospectus (hereafter the Legal Documentation). The ETC KID must be made available to potential subscribers prior to subscription. The Legal Documentation can be obtained from Amundi on request. The distribution of this document and the offering or sale of the ETC Securities in certain jurisdictions may be restricted by law. For a description of certain restrictions on the distribution of this document, please refer to the Base Prospectus. The investors are exposed to the creditworthiness of the Issuer

In EEA Member States, the content of this document is approved by Amundi for use with Professional Clients (as defined in EU Directive 2004/39/EC) only and shall not be distributed to the public.

Information reputed exact as of the date mentioned above.

Reproduction prohibited without the written consent of Amundi.

#### Sweden

Some of the Funds have been passported into Sweden pursuant to the Swedish Securities Funds Act (as amended) (Sw. lag (2004:46) om värdepappersfonder), implementing the UCITS IV Directive and may accordingly be distributed to Swedish investors. The Key Information Document ("KID") (in Swedish) and the prospectuses for the funds, as well as the annual and semi-annual reports are also available from the Swedish paying agent free of charge.

For Amundi ETF and Lyxor ETF: The name and details of the Swedish paying agent are Skandinaviska Enskilda Banken AB (publ) through its entity Transaction Banking, SEB Merchant Banking, with its principal offices at Kungsträdgårdsgatan 8, SE-106 40 Stockholm, Sweden.

#### **Amundi Asset Management**

French "Société par Actions Simplifiée" - SAS with a share capital of €1 143 615 555

Portfolio management company approved by the French Financial Markets Authority (Autorité des Marchés Financiers) under no.GP 04000036

Head office: 91-93, boulevard Pasteur, 75015 Paris - France

Postal address: 91, boulevard Pasteur, CS 21564, 75730 Paris Cedex 15 - France

Tel: +33 (0)1 76 33 30 30

Siren no. 437 574 452 RCS Paris

